

## **Test Data Compilation**



# Guy Strain "Johnny Ball" Insulators L502, L504, L506

Rev A – 10-06-2020 – Initial Release.

Prepared by

Jessica Mastrofilipo



## 1. Introduction

The purpose of this report is to compile all test data for the L50X series of guy strain insulators into one report. Data is in accordance with ANSI C29.4.

Guy Strain Insulator, "Johnny Ball"					
Catalog Number Max. Cable Size ANSI Class					
L502	3/8"	54-1			
L504	1/2"	54-2			
L506	5/8"	54-3			

#### Table 1: Guy Strain Catalog to ANSI Class

## 2. Data

#### 2.1 – Dimensional, Visual, and Porosity Requirements

For the visual requirements, insulators are selected at random and inspected for imperfections in the glaze. None were found. These samples were then tested.

L502 Dimensions							
ltem	ANSI C29.4	ANSI C29.4 Measured value (m					
item	Requirement	Sample 1	Sample 2	Sample 3			
Total Height	89 ± 5.8	91.5	91.8	92.2			
Hole Diameter	16 ± 1.5	15.8	16	16.1			
Distance between Holes	44 ± 3	44	44	44			
Width	64 ± 4.5	61.5	60.8	61.4			
Thickness	44 ± 1.5	43	43	43			
Leakage Distance	41 - 3.14	39	40	39			

#### Table 2: L502 Dimensional Verification – Class 54-1

#### Table 3: L504 Dimensional Verification – Class 54-2

L504 Dimensions							
ltem	ANSI C29.4	Meas	sured value	(mm)			
item	Requirement	Sample 1	Sample 2	Sample 3			
Total Height	108 ± 5.8	108.8	112.4	110.6			
Hole Diameter	22 ± 1.5	23.5	23	23.5			
Distance between Holes	57 ± 3	58.2	59	57.6			
Width	73 ± 4.5	76.4	75.2	76			
Thickness	54 ± 1.5	55	55.2	54.8			
Leakage Distance	48 - 3.14	48	50	49			



L506 Dimensions							
ltem	ANSI C29.4	Mea	Measured value (mm)				
item	Requirement	Sample 1	Sample 2	Sample 3			
Total Height	140 ± 5.8	144.5	144.8	144			
Hole Diameter	25.4 ± 1.5	25.6	25.8	25.6			
Distance between Holes	79 ± 3	78.5	79	78.5			
Width	86 ± 4.5	86.2	86	85.5			
Thickness	60 ± 1.5	61	60.8	60.8			
Leakage Distance	48 - 3.14	69	68	69			

#### Table 4: L506 Dimensional Verification – Class 54-3

For the porosity test, samples were chosen from the broken fragments of the below tensile tests and tested in accordance with ANSI C29.1. The results for all samples tested passed, and no dye penetrated the body of the dielectric.

## 2.2 – Low Frequency Dry and Wet Flashover Tests

#### Table 5: L502 Flashover Results - Class 54-1

L502 Low Frequency Dry Flashover							
ANSI C29.4	Sample 1	Sample 2	Sample 3	AVG	Pass/Fail		
Requirement	oumple 1	oumple 2	sumple s	/	1 435/1 411		
95% of 25 kV	24.6 kV	24.5 kV	24.5 kV	24.5 kV	Pass		
	L502 Low	Frequency \	Net Flashov	er			
ANSI C29.4	Sampla 1	Sample 2	Sample 2	AVG	Pass/Fail		
Requirement Sample 1 Sample 2 Sample 3 AV					rass/rdli		
90% of 12 kV	11.3 kV	11.5 kV	11.3 kV	11.4 kV	Pass		

#### Table 6: L504 Flashover Results - Class 54-2

L504 Low Frequency Dry Flashover								
ANSI C29.4 Requirement	Sample 1	Sample 2	Sample 3	AVG	Pass/Fail			
95% of 30 kV	31.6 kV	32 kV	31.4 kV	31.7 kV	Pass			
	L504 Low	Frequency \	Net Flashov	er				
ANSI C29.4 Requirement Sample 1 Sample 2 Sample 3 AVG Pass/Fai								
90% of 15 kV	14.8 kV	15.4 kV	15.0 kV	15.1 kV	Pass			



#### Table 7: L506 Flashover Results - Class 54-3

L506 Low Frequency Dry Flashover									
ANSI C29.4	Sample 1	Sample 2	Sample 3	AVG	Pass/Fail				
Requirement	Sample 1	Sample 2	Sample S		r ass/ i ali				
95% of 35 kV	24.6 kV	24.5 kV	24.5 kV	24.5 kV	Pass				
	L506 Low	Frequency \	Net Flashov	er					
ANSI C29.4	ANSI C29.4 Complete Complete Complete ANG								
Requirement Sample 1 Sample 2 Sample 3 AVG Pass/Fail									
90% of 18 kV	11.3 kV	11.5 kV	11.3 kV	11.4 kV	Pass				

## 2.3 – Tensile Test

#### Table 8: L502 Tensile Results - Class 54-1

L502 Tensile Test						
ANSI C29.4 Requirement	Sample 1	Sample 2	Sample 3	Sample 4	Sample 5	Pass/Fail
53 kN	57 kN	59 kN	55 kN	56 kN	60 kN	Pass

#### Table 9: L504 Tensile Results - Class 54-2

L504 Tensile Test						
ANSI C29.4 Requirement	Sample 1	Sample 2	Sample 3	Sample 4	Sample 5	Pass/Fail
53 kN	62 kN	60 kN	64 kN	68 kN	61 kN	Pass

#### Table 10: L506 Tensile Results - Class 54-3

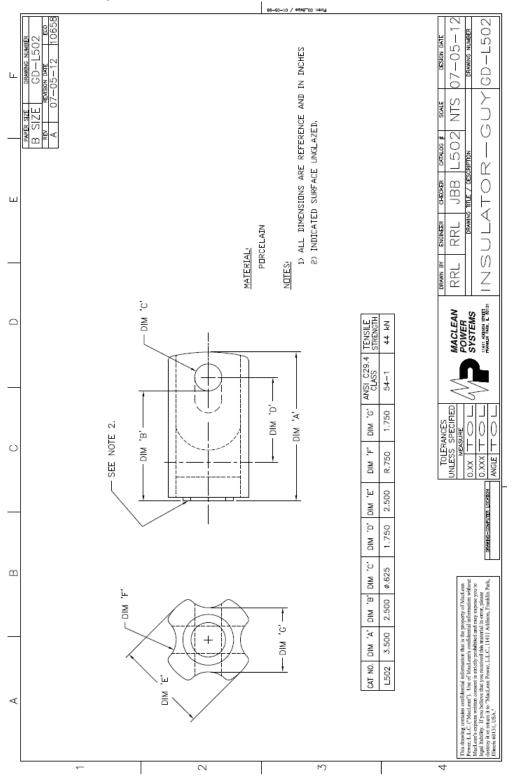
L506 Tensile Test						
ANSI C29.4 Requirement	Sample 1	Sample 2	Sample 3	Sample 4	Sample 5	Pass/Fail
89 kN	126 kN	122 kN	134 kN	124 kN	132 kN	Pass

## 3. Conclusion

The L50X series of guy strain insulators are in accordance with ANSI C29.4 requirements.

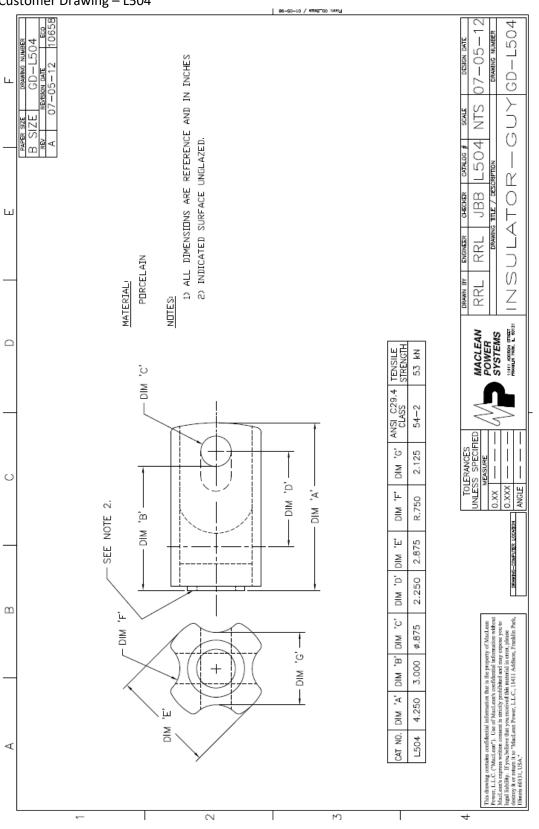
## 4. Appendix

A. Customer Drawing – L502



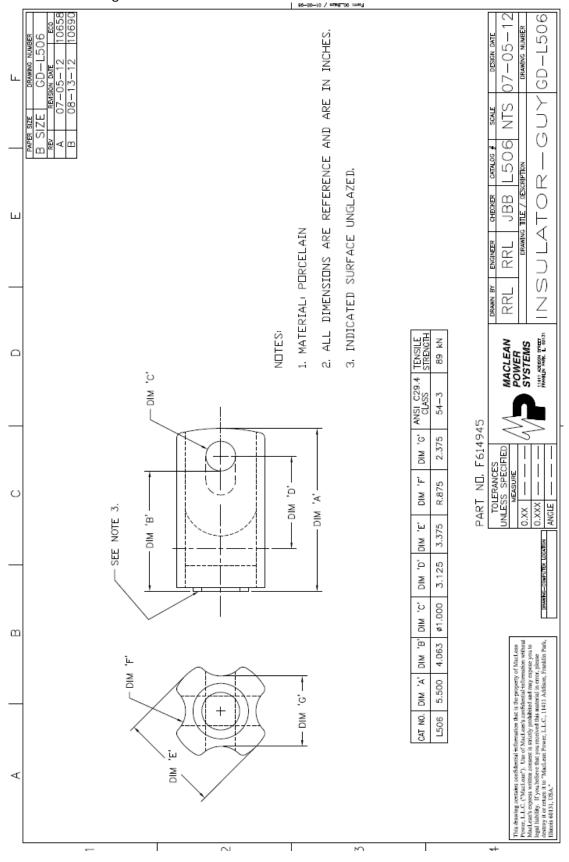


B. Customer Drawing – L504



MacLean<sup>™</sup>

C. Customer Drawing – L506



Guy Strain Insulator Data Compilation